

Now Your Catz Can Have Multiple Kittenz!




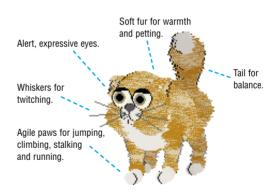


Table of Contents

What are Catz?

What Are Catz?3
Getting Started4
Catz Care 5
Play with Your Catz6
Mini-Games
Playscenes 8
Create Your Own Playscenes9
Create Your Own Carrying Case10
Catz Families
www.Petz.com
Tips!
Technical Support
Credits
Warranty

Catz® are virtual Petz™ that live on your computer. Catz scamper across your desktop, play in their home Playscenes, travel and explore faraway Playscenes and frolic in Playscenes that you make especially for them. Breed them, play with them, feed them, and love them! You can adopt as many Catz as you want - as long as you take care of them all!



Catz are little when you first adopt them and then they grow up over time into adult Catz!



Check out www. Petz.com for the latest Petz info!!

And, don't forget, if you get Dogz® 5 too, your Catz and Dogz can play together!! More breedz, more Toyz, more fun!



















Getting Started

Catz Care

Catz 5 comes with 15 breedz of Catz. Different breedz have different personalities, but every Catz is unique! Every Catz has their individual likes and dislikes.





Left-click with your mouse and hold the button down to pet Catz and pickup Toyz. Right-click and hold the button down over a Catz to pick them up and carry them. Double left-click to call your Catz over to you.

Left-click on the "Pick a Pet" button on the

Adoption Center to see all the different breedz of Catz. Once you find that special Catz, you can adopt it by clicking on "Adopt Now." Use your Supply Case, "Go To" the Playscenes, "Pick" which of your Catz

you want to come out and play, take pictures of them, and view their Petz Profiles. Put your Catz in front of the Petz door to put them away. Remember to only adopt as many Catz as you can care for... neglected Catz will run away.

Catz need love and attention,
water, food, and regular brushing. When your
Catz get sick, add Medicine to their food or water.

Catz also need regular play and exercise – especially if they eat too much. Catz can become overweight.

And, don't forget to give them tasty Treatz when they've been good and to discourage naughty behaviors with a squirt from the Squirt Bottle. You can hold Treatz

- Jacks

Fishy Treatz

above, below, or to the sides of your Catz and give your hand cursor a little

wiggle. Your cursor will give a little whistle and a hand gesture if you

did it right and your Catz will try to do a trick. Repeated rewarding of tricks you like will train your Catz to do them.





Water























Play with Your Catz

Mini Games

Your Supply Case comes with an initial assortment of Toyz and

supplies for your Catz to get you started. As you "Go To" different Playscenes, you will find more Toyz! When you place these items into your Supply Case, you can then take them anywhere and always have as many as you want!





You can get even more Toyz and items when you win at the Mini Games!! There are over 100 Toyz to find and win: Balls.

Treatz, and Pillows to relax on. And there are all the collectibles from their travels - Exotic Jewels and Carpets, Doubloons, a Flea Circus...

Clothing & Accessories

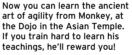
Dress your Catz in stylish clothing and accessories.

In the Salon, you will find a wardrobe full of clothes and accessories. Left-click on an item you want and drag it from the closet. You can also drag the clothing on and off your Petz, but only when you're here in the Salon. If you put paint on vour Catz or the mice and want to remove it. you can give them a bath!



Soapy Sponge







In the Wild West, a Prairie Dog has moved in and he's challenging you and your Petz to a game of Tic-Tac-Toe! Claim your squares by dropping your Catz onto them when it's your turn.



Mr. Bonez loves music and wants your Catz to help him compose. Get your Catz to touch the colored tiles in the order they light up to receive thank you gifts from Mr. Bonez!



The Magic Book in the Fantasy Castle loves a good game of Rock-Paper-Scissors against the Suit of Armor, but he needs your help to decide between the choices.



A silly Cobra and his hoard of Scarab Beetles have infested Arabia! Can you and your Catz catch them all and bring peace to the oasis?

Can you keep your Catz happy? When you feed and play with a Catz regularly, take him or her to their favorite Playscenes, and treat them well, you'll earn a Happy Pet certificate that you can print as proof of your fabulous pet care talents!

























Playscenes

Create Your Own Playscenes

With Catz 5, your Catz can frolic in their home Playscenes such as the Kitchen, Backyard, Salon, and Nursery – or they can travel to the Adventure Playscenes. Go sledding in a Canadian Snow Scene, do tricks under the Big Top in the European Circus Scene, play against a Prairie Dog in the spooky Wild West ghost town, catch Scarab Beetles in an Arabian

Each Playscene comes with its own Toyz: Some Playscenes have Toyz for you to discover when you return again or stay longer.

palace, and discover pirate treasure

on a South Seas Island.

Host Characters - Find out who your Catz will meet on their travels. Each of the 5 travel scenes has a Catz host with whom your Catz can play. These Hosts live in the environment and love having guests over! You can create your own Playscenes for your Catz!! Go to "Editor" on the "Go To" menu and follow the step-by-step Playscene Wizard. If you are confused, click on the "Help" menu bar item and read about the Editor in Online Help.

Have Fun!! Create!! Take pictures of your home and other favorite places with a



digital camera and use that bmp or jpeg for your Playscene background! Take pictures and scan them into your computer – or create your own picture using your favorite paint program!







Create Your Own Carrying Case

Catz Families

Now you can customize the look of your Carrying Case! Inside your Petz 5 folder on your hard drive is the "Skinz" folder. Within is a template that you can modify with the paint program of your choice.

Simply keep your art for the buttons restricted to the sizes in the template and everything positioned on the template where you found it. Petz 5 will need your Skinz files to be 24-bit bmp files. (More detailed information is available in the "Skinz Instructions" document included in the Skinz folder.)

You can create new art for all three states of the Carrying Case as well as for the buttons. However, you cannot change the art of the red door that your Catz come in and out of.

You can change between various Skins using the File menu.





Your Catz can have Kittenz!
You need to have a female
Catz and a male
Catz that are "in
love." You'll know
when your Catz are
in love when they
groom each other,
Box

follow each other around, and bring each other Toyz and Treatz. You can set the



mood and help Catz fall in love with special Aphrodisiacs such as the Heart Pillow, the Perfume, the Love Potion, the Music Box, and the Heart Candy.

Petz Profile
by clicking on the pink or blue Catz icon on the Carrying
Case. Here you can view the statistics of your Catz and see up
to 8 generations of your Catz's Family Tree.

www.Petz.com

Tips!

The Petz Website at www.petz.com is a great place to visit and learn all about Catz and Dogz. This is the place where you'll be the first to find out about awesome new Petz products, accessories, and the latest news. And, with the Petz Player (automatically installed with Catz 5 and Dogz 5), you can play with your Petz and other owners' Petz on fan websites!

Check www.petz.com often for all the latest information on the Petz!



The Petz Publisher Wizard walks you through creating your own Web page. Choose from many templates, some of which let you share a "live" version

of your Catz online with others! See "Petz Player" below for more information.

Petz Web Fun Pack

The Petz Web Fun Pack is chock-full of Petz clip art, animations, backgrounds, and more!



Carouse

Petz Player

With the Petz Player you can play with your Catz and other Catz online. Catz 5 automatically installs the Petz Player to your computer. Go to www.petz.com

to play with some Petz online or you can create your own web page using the "Live" templates in the Petz Publisher.

Day & Night Cycles In the General Options menu, you can adjust the frequency of the Night Cycle. Setting it faster than real-time does NOT mean your Kittenz will grow faster.



Cat Night Light

How Petz Grow

Each day you run the Petz program, your Petz will grow a bit (until it reaches full size).

However, if you leave your program running over night, this will not automatically happen. You must restart the game each day.

Kittenz become Adult Catz in approximately 3 to 4 days. Catz do not get old or die. When your Catz have a litter, Newborns become Infants in 2 to 3 days. Newborns become Kittenz in 7 days.

Stuck Pregnancies

When you cheat with your computer's calendar to speed up the birth of your Kittenz, the mother will become stuck in her pregnancy

status. If this happens, there is no way to fix it! Be patient, don't do it!!

Toyz

Now you can bring all the Toyz and objects you find in Catz 5 with you everywhere you go! When you find a new Toyz or win one in a Mini Game, simply drag it to the Toyz Shelves to keep it with you anywhere you go.

Tips! continued

Technical Support

Importing Petz

If you have Catz on your computer from earlier versions, you can import them into Catz 5 through the "File" menu.



Plush Toy

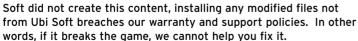
Runaways

Now if any of your Catz run away, they may be found and turned in to the Adoption Center! Check the Message Board next to the building for any

notes that your Catz was found. If your Catz runs away, you will only get one more chance to be a good Catz owner to him. Your Catz depend on you for their care and happiness!

Hexies

Some fans modify the files in the game and offer them for downloading on their fan sites. We think this is cool! In fact, we're flattered. But since Ubi





Spider Cookie Treatz

Before contacting Ubi Soft Entertainment's Technical Support Department, please first read through this manual and the README file (on the game CD). Also browse through our FAQ listings or search our support database at our website. http://support.ubi.com. Here you will find the most recently undated information since the game's release.

Also please make sure that your computer meets the minimum system requirements, as our support representatives will be unable to assist customers whose computers do not meet these criteria.

Whenever you contact the Technical Support Department. please include the following information or have it available if you are calling:

- Complete product title (including version number)
- Exact error message reported (if applicable) and a brief description of the problem you're encountering
- Processor speed and manufacturer
- Amount of RAM
- Operating system
- Video card that you are using and amount of RAM it has Maker and speed of your CD-ROM or DVD-ROM drive
- Type of sound card you are using

CONTACT US OVER THE INTERNET

This is the best way to contact us. Our website is open 24 hours a day. 7 days a week and it contains the most up-to-date Technical Support information available, including patches that can be downloaded free of charge. We update the Support pages on a daily basis, so please check here first for solutions to your problems, http://support.ubi.com/.

CONTACT US BY EMAIL

For fastest response via email, please visit our website at:

http://support.ubi.com/

From this site, you will be able to enter the Ubi Soft Entertainment Solution Center where you can browse through

our listings of Frequently Asked Questions (FAQ), search our database of known problems and solutions, or, for fastest email response, you can send in a request for Personal Assistance from a Technical Support Representative. It may take up to 72 hours for us to respond to your email depending upon the volume of messages we receive.

CONTACT US BY PHONE

You can also contact us by phone by calling (919) 460-9778. Note that this number is for technical assistance only. No hints or tips are given over the Technical Support line. When calling our Technical Support line, please make sure you are in front of your computer and have all of the necessary information listed above on hand. Be advised that our Technical Support Representatives are available to help you Monday-Friday from 9 am- 9 pm (Eastern Standard Time). While we do not charge for technical support, normal long-distance charges apply. To avoid long-distance charges, or to contact a support representative directly after these hours, please feel free to use one of the other support avenues listed above. Email issues usually receive a response within 2 business days.

CONTACT US BY STANDARD MAIL

If all else fails you can write to us at:

Ubi Soft Technical Support 3200 Gateway Center Blvd Suite 100 Morrisville, NC 27560

RETURN POLICY

Please do not send any game returns directly to Ubi Soft Entertainment before contacting technical support. It is our policy that game returns must be dealt with by the retailer or online site where you purchased the product. If you have a damaged or scratched CD, please visit our FAQ listing for your game and get the latest replacement policy and pricing. We will not accept unsolicited returns/exchanges without prior approval and an RMA (Return Materials Authorization) number from a support representative.

Credits

We thank all real pets everywhere and the team members of previous Petz products as Catz 5 would not have been possible without their significant contributions through the years.

Developed by	
--------------	--

Studio Mythos - Torrance, CA

PROGRAMMING

Technical Director Franck De Girolami

Lead Software Engineer
Matthew Altman

Software Engineer Brian Outlaw

> ART Art Director Mark Pajarillo

Lead Artist Richard Smith

3D Artists

Tom Nguyen Richard Wong Rvan Odagawa

3D Animation

Sean McKinney Brian Sanchez

UI Front End Art

Mireille Ferrari

Game Design Don McDermott

PRODUCTION

Producer Kevin Hendrickson

Associate Producer

Christy Jue

ADMINISTRATION President

Newton Mapua

General Manager

Irene Mapua

UBI SOFT ENTERTAINMENT SAN FRANCISCO, USA

President

Laurent Detoc

Director of Publishing

Jay Cohen

VP of Marketing Tony Kee

VP of Product Development

Bret Berry

Senior Producer

Tony Van

Producer and Co-Designer

Ashley Bushore

Group Brand Manager

Karen Conroe

Brand Manager

Sarah Ohring

Public Relations Manager

Sean Kauppinen

Special Thanks:

Abby Buchanan of ThePetzWarehouse.com

UBI SOFT ENTERTAINMENT MONTREUIL, FRANCE

Director of 3rd Party Alexis Godard

Director of Development

Anne Blondel

EMEA Group Brand Manager

Lidwine Vernet

EMEA Brand Manager Chloe Phelizon

Worldwide Localization
Manger
Coralie Martin

Localization Project Manager

Loïc Jacolin

Director of QA Eric Temblay

UBI SOFT ENTERTAINMENT ROMANIA

QA Manager Cristian Giuglea

Cristian Giuglea

Lead Tester

Emil Gheorghe

Testers

Mircea Nutu Octavian Manole Adrian Iacob Marius Potirniche



Warranty

Ubi Soft warrants to the original purchaser of its products that the products will be free from defects in materials and workmanship for a period of ninety (90) days from the date of purchase. Ubi Soft products are sold "as is," without any expressed or implied warranties of any kind, and Ubi Soft is not liable for any losses or damages of any kind resulting from use of its products. Ubi Soft agrees for a period of ninety (90) days to either replace defective product free of charge provided you return the defective item with dated proof of purchase to the store from which the product was originally purchased or repair or replace the defective product at its option free of charge, when accompanied with a proof of purchase and sent to our offices postage prepaid. This warranty is not applicable to normal wear and tear, and shall be void if the defect in the product is found to be as a result of abuse, unreasonable use, mistreatment, or neglect of the product.

Limitations:

This warranty is in lieu of all other warranties and no other representations or claims of any nature shall be binding on, or obligate Ubi Soft. Any implied warranties applicable to Ubi Soft products, including warranties of merchantability and fitness for a particular purpose, are limited to the ninety (90) day period described above. In no event will Ubi Soft be liable for any special, incidental, or consequential damages resulting from possession, use, or malfunction of Ubi Soft products. Some states do not allow limitations as to how long an implied warranty lasts and/or exclusions or limitations of incidental or consequential damages. So the above limitations and/or exclusions of liability may not apply to you. This warranty

gives you specific rights, and you may also have other rights that vary from state to state.

Motico

Ubi Soft reserves the right to make improvements in its products at any time and without notice.

Refunds:

Ubi Soft cannot provide refunds or otherwise process returns for credit of any kind other than an identical product replacement. Any product refund request must occur at the place of purchase, as the individual retail outlets set their own refund policy. This policy covers identical product replacements only.

Product / Documentation Replacements:

Please contact a Ubi Soft Technical Support representative directly before sending your product to us. In many cases, a replacement is not the best solution. Our support representatives will help you determine if a replacement is necessary or available. You will need to first acquire an RMA (Return Materials Authorization) number to process your return or replacement. Without an RMA number from a support representative, your replacement request will not be processed.

If we determine a return or replacement is necessary:

Within the 90-Day Warranty Period:

Please return the product (media only) along with a copy of the original sales receipt, showing the date of purchase, a brief description of the difficulty you are experiencing including your name, address (no PO boxes) and

phone number to the address below. If the product was damaged through misuse or accident (cracks, scratches), or if you do not have a dated sales receipt, then this 90-day warranty is rendered void and you will need to follow the instructions for returns after the 90-day warranty period.

After the 90-Day Warranty Period:

Please return the product (media only) along with a check or money order for the amount corresponding to your product (see replacement fees below) made payable to Ubi Soft, a brief description of the difficulty you are experiencing, including your name, address (no PO boxes), RMA number, and phone number to the address below.

Replacement Fees:

Our most recent replacement fee schedule is available online. Please visit http://support.ubi.com for an updated price list.

Warranty Address and Contact Information Phone: 919-460-9778 Hours: 9am–9pm (EST), M–F

Address:

Ubi Soft Support 3200 Gateway Centre Blvd., Suite 100 Morrisville, NC 27560

Please use a traceable delivery method when sending products to Ubi Soft.

To order Ubi Soft products in the United States, please call toll free 877-604-6523.



©2002 Ubi Soft Entertainment. Ubi Soft and the Ubi Soft Entertainment logo are registered trademarks, and Catz and Dogz are trademarks of Ubi Soft Entertainment, Inc. Developed by Studio Mythos. All rights reserved. Made in USA.







Your Catz Can Play With Dogz!







©2002 Ubi Soft Entertainment. Ubi Soft and the Ubi Soft Entertainment logo are registered trademarks. Petz is a trademark, and Catz and Dogz are registered trademarks of Ubi Soft Entertainment, Inc. Developed by Studio Mythos. All rights reserved. Made in USA.